WALL NICHE CATALOG


MERRANOX



COLOR

A variety of colors are available, such as vintage gold, exquisite black, and pure white, creating a different spark in the bathroom. The texture shaped by each color is unparalleled and irreplaceable.





TECHNOLOGIES



Full Penetration Welding

Anti-Fingerprint Coating

Antimicrobial technologies




Made of superior stainless steel, the quality of wall niches is beyond doubt. The high hardness of stainless steel itself prolongs the service life. Creating an eco-friendly product is always the first consideration for Merranox.

۳ ۲

K

Eco Smart

Anti-Corrosion





Rust Proofing

Nanotechnology Coating



Easy Clean







High Temperature Resistance

M-WN1000 Frame Series



M-WN1000-1 Flat Series








M-WN2000 Frameless Series




M-WN3000 Invisible Series











м-wn1000д м-wn1000В

Material: Stainless Steel 304 Wall Type: Solid Wall / Dry Wall Installation: Recessed Shape: Square























> Dimension 1210x280x120mm








Dimension

1100x305x120mm





> Dimension 1210x305x120mm

> > 24










> Dimension 305x1100x120mm









> Dimension 170x600x120mm





> Dimension 230x600x125mm





> Dimension 280x700x135mm





> Dimension 230x800x125mm
















> Dimension 305x305x120mm




45

















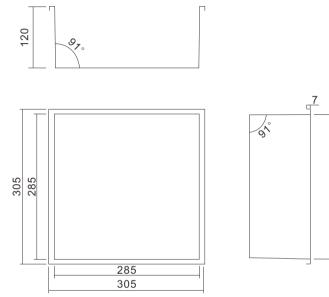












M-WN1000 Series

Smooth straight lines open up another world.

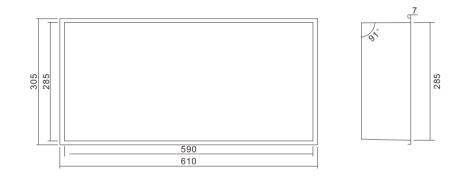
- This is the solemnity of a square.
- The material is corrosion-resistant.
- Brushed stainless steel increases the dynamic of the space.

Material: Stainless Steel 304 Wall Type: Solid Wall / Dry Wall Installation: Recessed Shape: Square

Dimension 305x305x120mm

285

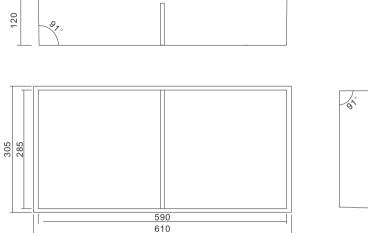


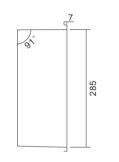



M-WN1001 Series

A slender motif gives enough imagination. - The rectangular niche show rich functionality. - Stainless steel has good toughness. - Minimal and easy with specific decorative lines. Material: Stainless Steel 304 Wall Type: Solid Wall / Dry Wall

Installation: Recessed Shape: Rectangular







M-WN1002 Series

Two closely adjacent shrines exude charm. - More spatial sense after segmentation. - It is waterproof in the bathroom.

- Brushed stainless steel is glossy and easy to clean.

Material: Stainless Steel 304 Wall Type: Solid Wall / Dry Wall Installation: Recessed Shape: Rectangular

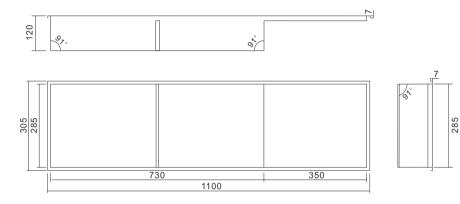
Dimension 610x305x120mm

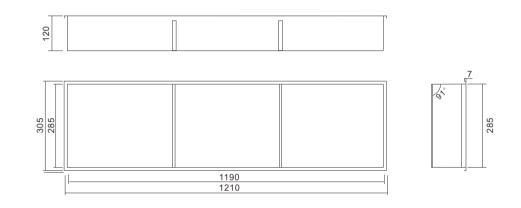
M-WN1003 Series

The niche, finely segmented, has a more defined storage plan.
Hybrid shapes are harmonious.
The material resists high temperature.
An exquisite surface exudes brightness and liveliness.

Material: Stainless Steel 304 Wall Type: Solid Wall / Dry Wall Installation: Recessed Shape: Rectangular

Dimension 1210x280x120mm





M-WN1004 Series

The vertical space offers infinite possibilities.

- Vertical design saves more space.

- It fits all bathroom styles.

- The material has excellent heat resistance.

Material: Stainless Steel 304 Wall Type: Solid Wall / Dry Wall Installation: Recessed Shape: Rectangular

Dimension 1100x305x120mm

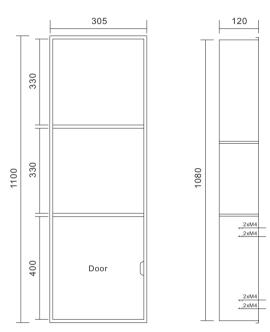
M-WN1005 Series

The design of the three layers combines vogue and practicality.He niche shows ample storage space.Excellent moisture resistance to ensure service life.Partitions help to sort objects.

Material: Stainless Steel 304 Wall Type: Solid Wall / Dry Wall Installation: Recessed Shape: Rectangular

120

0



M-WN1006 Series

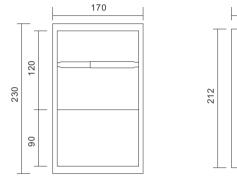
Simplicity and ordinariness are its exclusive definition.

- A three-tier design expands storage space.
- SS304 material is corrosion resistant.

- There is the same size of each segment, harmonious and orderly.

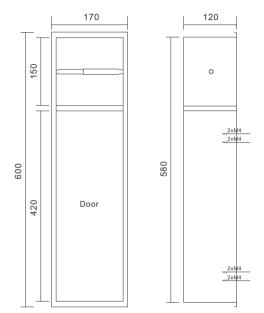
Material: Stainless Steel 304 Wall Type: Solid Wall / Dry Wall Installation: Recessed Shape: Rectangular

Dimension 305x1100x120mm



M-WN1007 Series

Elegance and frigidity coexist here. - The material has excellent corrosion resistance. - The color exterior design is ingenious. - The upper toilet paper holder is designed for convenience. Material: Stainless Steel 304 Wall Type: Solid Wall / Dry Wall Installation: Recessed Shape: Rectangular



M-WN1008 Series

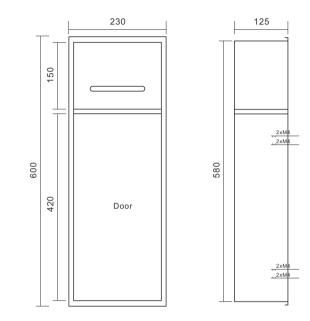
The ordinary niche has extraordinary functionality.

- Larger storage space is for enough convenience.
- Toilet paper holder designed for versatility.
- SS304 has the effect of oxidation resistance.

Material: Stainless Steel 304 Wall Type: Solid Wall / Dry Wall Installation: Recessed Shape: Rectangular

Dimension

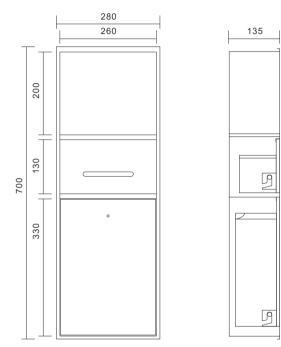
170x600x120mm



M-WN1009 Series

The airtight design ideally guarantees the privacy of owners. - The unique design pays tribute to the future. - It shows ample storage ability. - SS304 has superior corrosion resistance. Material: Stainless Steel 304 Wall Type: Solid Wall / Dry Wall Installation: Recessed Shape: Rectangular

Dimension 230x600x125mm



M-WN1010 Series

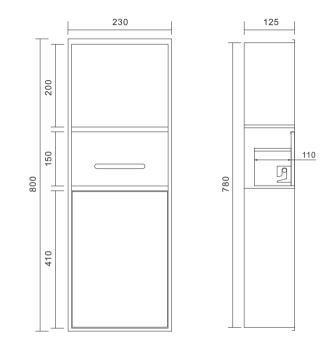
The layered design avoids a sense of monotony. - The design realizes the unity of practicality and aesthetics.

- Stainless steel has excellent toughness.

- Waterproof property greatly prolongs its service life.

Material: Stainless Steel 304 Wall Type: Solid Wall / Dry Wall Installation: Recessed Shape: Rectangular

Dimension 280x700x135mm

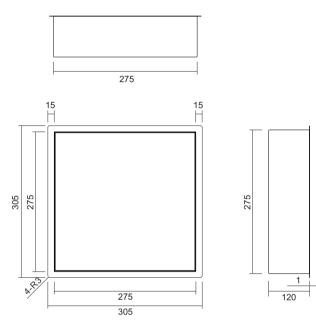


M-WN1011 Series

Clean and incisive straight lines create modernity.
- This material is easy to clean and maintain.
- The layered design improves the uniformity of the appearance.
- The niche fits all bathroom styles.

Material: Stainless Steel 304 Wall Type: Solid Wall / Dry Wall Installation: Recessed Shape: Rectangular

Dimension 230x800x125mm



M-WN1000-1 Series

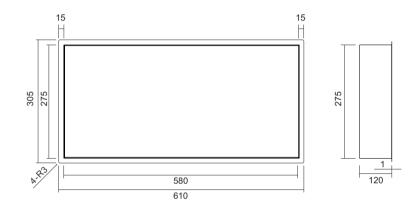
The flat design shows excellent expansion performance.
By using the premium material of Stainless Steel 304.
A breeze to clean and maintain without any pathogens.
Nano-technology to avoid fingerprint on the wall niche.

Material: Stainless Steel 304 Wall Type: Solid Wall / Dry Wall Installation: Recessed Shape: Square

Dimension 305x305x120mm



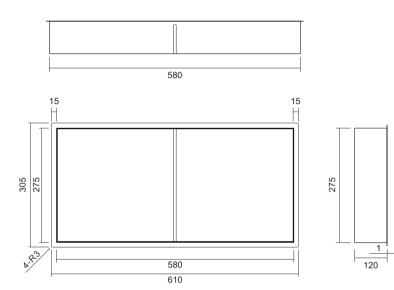




M-WN1001-1 Series

Stainless steel wall niche is a highly durable item.With high impact resistance and strength.Increasing the aesthetics of wall niche.Excellent toughness to ensure high quality.

Material: Stainless Steel 304 Wall Type: Solid Wall / Dry Wall Installation: Recessed Shape: Rectangular



M-WN1002-1 Series

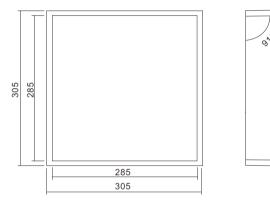
Wall niche with PVD coating has an excellent ductility.

- It has a good uniformity in coating.
- Getting a better contact-resistance.
- And also wear-resistance and corrosion-resistance.

Material: Stainless Steel 304 Wall Type: Solid Wall / Dry Wall Installation: Recessed Shape: Rectangular

Dimension 610x305x120mm





M-WN2000 Series


The uniform design makes the new trend of home decoration.
Made of superior material of Stainless Steel 304.
High hardness of stainless steels prolongs the service life.
A certain metallic elements inhibits corrosion and enhances strength.

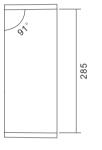
Material: Stainless Steel 304 Wall Type: Solid Wall / Dry Wall Installation: Recessed Shape: Square

Dimension 305x305x120mm

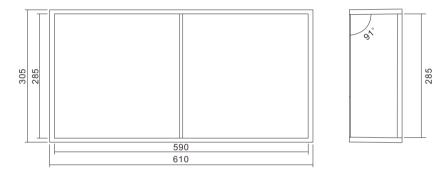
285











M-WN2001 Series

Wall niche with nano coating is an advanced technology.
With high scientific and technological contents is harmless.
Release a substance to degrade indoor formaldehyde.
Improve the corrosion protection and produce sterilization.

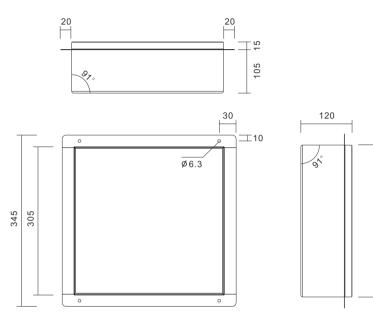
Material: Stainless Steel 304 Wall Type: Solid Wall / Dry Wall Installation: Recessed Shape: Rectangular

Dimension 610x305x120mm

M-WN2002 Series

The design of wall niche regards as a small storage artifact.
Create a seamless bond that is inpenetrable by liquids.
Protect the surface from dirt, corrosion and decay.
Create a non-intrusive alcove for storage.

Material: Stainless Steel 304 Wall Type: Solid Wall / Dry Wall Installation: Recessed Shape: Rectangular



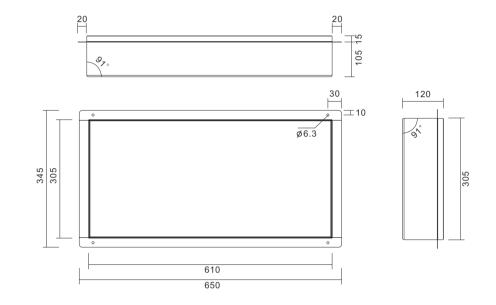
M-WN3000 Series

The invisible design enhance the beauty of bathroom.
Provide place to conveniently store bathroom items.
Instantly provide space-saving opportunities.
Create a non-intrusive alcove for storage.

Material: Stainless Steel 304 Wall Type: Solid Wall / Dry Wall Installation: Recessed Shape: Square

Dimension 305x305x120mm

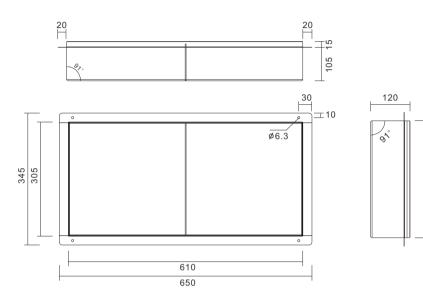
305



M-WN3001 Series

Wall niche fits with modern and contemporary bathroom designs.
It is easy to clean and maintenance without any bacteria.
Getting a better contact-resistance.
High hardness of stainless steels prolongs the service life.

Material: Stainless Steel 304 Wall Type: Solid Wall / Dry Wall Installation: Recessed Shape: Rectangular



M-WN3002 Series

An aesthetics design gives enough imagination.


- The rectangular niche shows rich functionality.

- An exquisite surface exudes brightness and liveliness.

- The coating of wall niche is anti-fingerprint and waterproof.

Material: Stainless Steel 304 Wall Type: Solid Wall / Dry Wall Installation: Recessed Shape: Rectangular

05



Merranox Technology (Shanghai) Co., Ltd

Address

Room 118, Building 20, No 1-42, Lane 83, Hong Xiang Bei Road, Lin Gang Xin District, Shanghai, China.

Email info@merranox.com

Website www.merranox.com